Power Entry Modules without Line Filter https://www.schurter.com /PG05

KEA-Print

IEC Appliance Inlet C14 with Fuseholder 1- or 2-pole for PCB



Order required accessories separately

Screw-on mounting



Snap-in version from front side Snap-in version



See below: **Approvals and Compliances**

Description

- Panel mount :
- Screw-on version from front or rear side, snap-in version front side - 2 Functions :
- Appliance Inlet Protection class I , Fuseholder for fuse-links 5 x 20 mm 1- or 2-pole
- V-Lock notch standard
- Meets the requirements of IEC 60335-1 for appliances in unattended use. This includes the enhanced requirements of glow wire tests acc. to IEC 60695-2-11 or -12 &-13.
- For PCB mounting

Unique Selling Proposition

- Very compact design
- Components internally wired
- V-Lock cord retaining
- Suitable in medical applications

Technical Data

Characteristics

- All single elements are already wired
- Plug removal necessary for fuse-link replacement
- Suitable for use in equipment according to IEC/UL 62368-1
- Other versions on request
- With solder terminals
- For protection class II

Weblinks

pdf data sheet, html datasheet, General Product Information, Approvals, Distributor-Stock-Check, Accessories, Detailed request for product

lechnical Data				
Ratings IEC Ratings UL/CSA	10A / 250 VAC; 50 Hz 10A / 250 VAC; 60 Hz	Appliance inlet/-outlet	C14 / C18 acc. to IEC 60320-1, UL 498, CSA C22.2 no. 42 (for cold	
Dielectric Strength	> 3 kVAC between L-N > 4 kVAC between L/N-PE		conditions) pin-temperature 70 °C, 10 Protection Class I	
	(1 min/50 Hz)	Fuseholder	1-/2-pole, Shocksafe category PC2	
Allowable Operation Tempe- rature	-25 °C to 70 °C		acc. to IEC 60127-6, for fuse-links 5 x 20mm	
IP-Protection	front side IP40 acc. to IEC 60529	Rated Power Acceptance @	5 x 20: 2W (1 pole)/ 1.6W (2-pole) per	
Protection against electric shock	Suitable for appliances with protection class I acc. to IEC 61140	Ta 23 °C Power Acceptance @ Ta >	<u>pole</u> Admissible power acceptance at highe	
Terminal	For PCB 1,6 mm	23°C	ambient temperature see derating cur-	
Panel Thickness S	Screw: max 8 mm Mounting screw torque max 0.5 Nm Snap-in: 1.5/2/2.5 mm		ves	
Material: Housing	Thermoplastic, black, UL 94V-0			

Approvals and Compliances

Detailed information on product approvals, code requirements, usage instructions and detailed test conditions can be looked up in Details about Approvals

SCHURTER products are designed for use in industrial environments. They have approvals from independent testing bodies according to national and international standards. Products with specific characteristics and requirements such as required in the automotive sector according to IATF 16949, medical technology according to ISO 13485 or in the aerospace industry can be offered exclusively with customer-specific, individual agreements by SCHURTER.

KEA-Print

Approvals

The approval mark is used by the testing authorities to certify compliance with the safety requirements placed on electronic products. Approval Reference Type: KEA

Approval Logo	Certificates	Certification Body	Description
10	VDE Approvals	VDE	Certificate Number: 40046508
c AL us	UL Approvals	UL	UR File Number: E93617
(m)	CCC Approvals	CCC	CCC Certificate Number: 2017180204004083

Product standards

Product standards that are referenced

Organization	Design	Standard	Description	
IEC.	Designed according to	IEC 60320-1	Appliance couplers for household and similar general purposes	
IEC	Designed according to	IEC 60127-6	Miniature fuses. Part 6. Fuse-holders for miniature fuse-links	
IEC	Designed according to	IEC 61058-1	Switches for appliances. Part 1. General requirements	
(h)	Designed according to	UL 498	Standard for Attachment Plugs and Receptacles	
GED CSA Group	Designed according to	CSA C22.2 no. 42	General Use Receptacles, Attachment Plugs, and Similar Wiring Devices	

Application standards

Application standards where the product can be used

	1		
Organization	Design	Standard	Description
IEC.	Suitable for applications acc.	IEC/UL 62368-1	Audio/video, information and communication technology equipment - Part 1: Safety requirements
IEC.	Suitable for applications acc.	IEC 60601-1	Medical electrical equipment - Part 1: General requirements for basic safety and essential performance
IEC	Suitable for applications acc.	IEC 60335-1	Safety of electrical appliances for household and similar purposes. Meets the requirements for appliances in unattended use. This includes the enhanced requirements of glow wire tests acc. to IEC 60695-2-11 or -12 & -13.

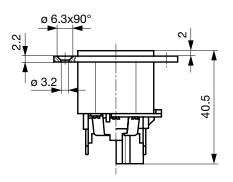
Compliances

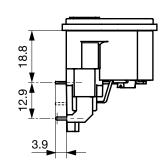
The product complies with following Guide Lines

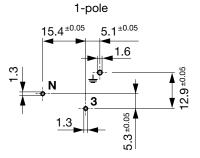
Identification	Details	Initiator	Description
CE	CE declaration of conformity	SCHURTER AG	The CE marking declares that the product complies with the applicable requirements laid down in the harmonisation of Community legislation on its affixing in accordance with EU Regulation 765/2008.
UK CA	UKCA declaration of conformity	SCHURTER AG	The UKCA marking declares that the product complies with the applicable requirements laid down in the British Amendment of Regulation (EC) 765/2008.
COMPLIANT	RoHS	SCHURTER AG	Directive RoHS 2011/65/EU, Amendment (EU) 2015/863
©	China RoHS	SCHURTER AG	The law SJ / T 11363-2006 (China RoHS) has been in force since 1 March 2007. It is similar to the EU directive RoHS.
REACH	REACH	SCHURTER AG	On 1 June 2007, Regulation (EC) No 1907/2006 on the Registration, Evaluation, Authorization and Restriction of Chemicals 1 (abbreviated as "REACH") entered into force.
√ -Lock		SCHURTER AG	V-Lock system are based on a matching plug-dose combination. The connector is equipped with a notch intended for use with the latching cordset. The cord latching system prevents against accidental removal of the cordset.
00	White Paper Glow wire test	SCHURTER AG	Meets the requirements of IEC 60335-1 for appliances in unattended use. This includes the enhanced requirements of glow wire tests acc. to IEC 60695-2-11 or -12 &-13.
Ť	Medical Equipment	SCHURTER AG	Suitable for use in medical equipment according to IEC/UL 60601-1 (1 MOOP, 1 MOPP)

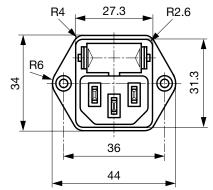
Dimensions [mm]

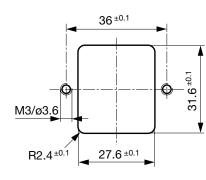
Screw-on mounting type KEA-PRINT

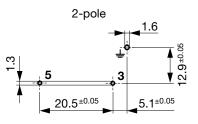




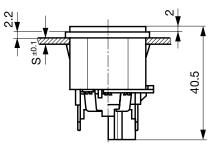


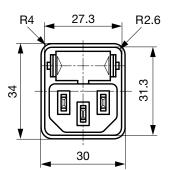


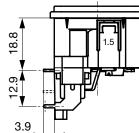




Snap-in mounting type KEA-PRINT

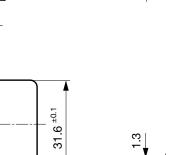


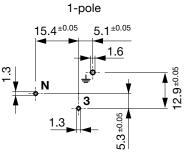


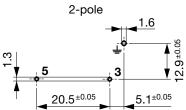


27.6 ±0.1

R2.4 ±0.1

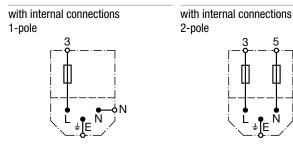




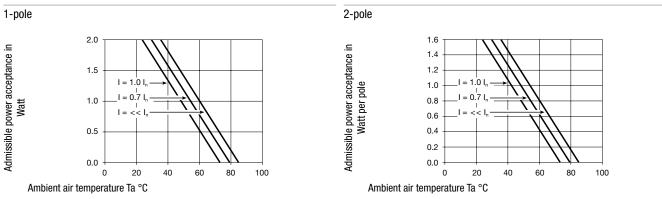


KEA-Print

Diagrams



Derating Curves



Variants

TypePanel mountingPanel Thickness s [mm]FuseholderVoltage SelectorInternally wiredOrder NumberKEA-PrintSnap-in1.51-pole-4301.3212KEA-PrintSnap-in21-pole-4301.3213KEA-PrintSnap-in2.51-pole-4301.3214KEA-PrintSnap-in2.52-pole-4301.3202KEA-PrintSnap-in1.52-pole-4301.3203KEA-PrintSnap-in2.52-pole-4301.3204KEA-PrintSnap-in2.52-pole-4301.3204KEA-PrintSnap-in2.52-pole-4301.3204KEA-PrintScrew-1-pole-4301.3201KEA-PrintScrew-1-pole-4301.3201							
KEA-PrintSnap-in21-pole-4301.3213KEA-PrintSnap-in2.51-pole-4301.3214KEA-PrintSnap-in1.52-pole-4301.3202KEA-PrintSnap-in2.52-pole-4301.3203KEA-PrintSnap-in2.52-pole-4301.3204KEA-PrintSnap-in2.52-pole-4301.3204KEA-PrintSnap-in2.52-pole-4301.3204KEA-PrintScrew-1-pole-4301.3211	Туре	Panel mounting		Fuseholder	Voltage Selector	Internally wired	Order Number
KEA-PrintSnap-in2.51-pole-•4301.3214KEA-PrintSnap-in1.52-pole-•4301.3202KEA-PrintSnap-in22-pole-•4301.3203KEA-PrintSnap-in2.52-pole-•4301.3204KEA-PrintScrew-1-pole-•4301.3211	KEA-Print	Snap-in	1.5	1-pole	-	•	4301.3212
KEA-PrintSnap-in1.52-pole-•4301.3202KEA-PrintSnap-in22-pole-•4301.3203KEA-PrintSnap-in2.52-pole-•4301.3204KEA-PrintScrew-1-pole-•4301.3211	KEA-Print	Snap-in	2	1-pole	-	•	4301.3213
KEA-Print Snap-in 2 2-pole - • 4301.3203 KEA-Print Snap-in 2.5 2-pole - • 4301.3204 KEA-Print Screw - 1-pole - • 4301.3211	KEA-Print	Snap-in	2.5	1-pole	-	•	4301.3214
KEA-Print Snap-in 2.5 2-pole - • 4301.3204 KEA-Print Screw - 1-pole - • 4301.3211	KEA-Print	Snap-in	1.5	2-pole	-	•	4301.3202
KEA-Print Screw - 1-pole - • 4301.3211	KEA-Print	Snap-in	2	2-pole	-	•	4301.3203
	KEA-Print	Snap-in	2.5	2-pole	-	•	4301.3204
KEA-Print Screw - 2-pole - • 4301.3201	KEA-Print	Screw	-	1-pole	-	•	4301.3211
	KEA-Print	Screw	-	2-pole	-	•	4301.3201

Availability for all products can be searched real-time: https://www.schurter.com/en/info-center/support-tools/stock-check-distributors

The fuse drawer is not included and must be ordered separately (see required accessory).

Packaging unit 50 Pcs

Required Accessory

Description

Fusedrawer_2

Fusedrawer for Fuse Links 5x20 mm, with or without Voltage Selector Insert



Fingergrip, 2-pole	4301.1401
Extra-Safe, 2-pole	4301.1403
Fingergrip, 1-pole	4301.1405
Extra-Safe, 1-pole	4301.1407
Extra-Safe, 1-pole	

Accessories



Cord_retaining_kits Cord retaining strain relief

TO -	Flat head, A	4700.0001
	Countersunk, B	4700.0002

Mating Outlets/Connectors

Category / Description



Appliance Outlet Overview complete

4787, Mounting: Screw-on mounting, Appliance Outlet: IEC Solder terminals, 10 A, Suitable for appliances with pro- tection class I	4787
IEC Appliance Outlet F or H, Screw-on Mounting, Front Side, Solder, PCB or Quick-connect Terminal	5091

Connector Overview complete



4782 Mounting: Power Cord, 3 x 1 mm ² / 3 x 18 AWG, Cable, Connector: IEC C13	4782
4785 Mounting: Power Cord, 3 x 1 mm ² / 3 x 18 AWG, Cable, Connector: IEC C13	4785
4300-06 Mounting: Power Cord, 3 x 1 mm ² / 3 x 18 AWG, Cable, Connector: IEC C13	4300-06
4781 Mounting: Power Cord, Cable, Connector: IEC C15	4781
4784 Mounting: Power Cord, 3 x 1 mm ² / 3 x 18 AWG, Cable, Connector: IEC C15	4784

Mating Outlets/Connectors shuttered



Connector Overview complete

4783 Mounting: Power Cord, 3 x 1 mm² / 3 x 18 AWG, Cable, Connector: IEC C13 4783



Power Cord Overview complete

VAC13KS, Overview, V-Lock cord retaining, diverse Connector IEC C13, diverse, black	VAC13KS
VAC17KS, V-Lock cord retaining, diverse m, Connector IEC C17, diverse, black / grey / white	VAC17KS

