IEC Appliance Inlet C20, Split panel or screw-on mounting, PCB Terminal



Split panel mounting, Snap-in PCB 1.6 mm, Additional earth terminal 90° to connector axis



Split panel mounting, Screw-on PCB, Additional earth terminal 90° to connector axis



Screw-on panel mounting, Snap-in PCB 1.6 mm, Additional earth terminal in connector axis



Description

- Panel mount :
- Splitpanel (sandwich) or screw-on from backside
- Appliance Inlet , Pin temperature 70 °C , Protection class I
- V-Lock notch standard
- Additional ground terminal
- Safety of electrical appliances for household and similar purposes. Meets the requirements for appliances in unattended use. This includes the enhanced requirements of glow wire tests acc. to IEC 60695-2-11 or -12 & -13.
- Variants with protection cover on rear side
- For PCB mounting: screw-on or snap-in 1.6 mm

Other versions on request

Approvals and Compliances

- Further colours on request

References

See below:

We recommend for new applications the type 4793

Weblinks

pdf data sheet, html datasheet, General Product Information, Approvals, Distributor-Stock-Check, Accessories, Detailed request for product

Ratings IEC	16A / 250VAC; 50Hz	Appliance inlet/-outlet	C20 acc. to IEC 60320-1
Ratings UL/CSA	20A / 250VAC; 60Hz		UL 60320-1, CSA C22.2 no. 60320-1
Dielectric Strength	> 1.5kVAC between L-N > 1.5kVAC between L/N-PE (1 min/50 Hz)		(for cold conditions) pin-temperature 70 °C, 16A, Protection Class I
Allowable Operation Tempe- rature	-25 °C to 70 °C		
IP-Protection	front side IP20 acc. to IEC 60529		
Protection against electric shock	Suitable for appliances with protection class I acc. to IEC 61140		
Terminal	PCB terminals , additional ground ter- minal		
Panel Thickness S	for sandwich mounting 1.0/1.5mm		
Material: Housing	Thermoplastic, black, UL 94V-0		

Approvals and Compliances

Detailed information on product approvals, code requirements, usage instructions and detailed test conditions can be looked up in Details about Approvals

SCHURTER products are designed for use in industrial environments. They have approvals from independent testing bodies according to national and international standards. Products with specific characteristics and requirements such as required in the automotive sector according to IATF 16949, medical technology according to ISO 13485 or in the aerospace industry can be offered exclusively with customer-specific, individual agreements by SCHURTER.

Approvals

The approval mark is used by the testing authorities to certify compliance with the safety requirements placed on electronic products. Approval Reference Type: GSP4

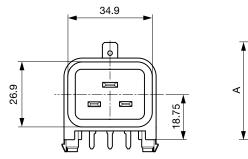
Approval Logo	Certificates	Certification Body	Description
10	VDE Approvals	VDE	Certificate Number: 40035923
c FN ° us	UL Approvals	UL	UR File Number: E96454
	CCC Approvals	CCC	CCC Certificate Number: 2020180204014249, 2020180204014250

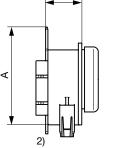
GSP4

Organization	Design	Standard	Description
EC	Designed according to	IEC 60320-1	Appliance couplers for household and similar general purposes
<u>ب</u>	Designed according to	UL 60320-1	Standard for Attachment Plugs and Receptacles
GE CSA Group	Designed according to	CSA C22.2 no. 60320-1	General Use Receptacles, Attachment Plugs, and Similar Wiring Devices
Application sta	ndards		
Application standa	ards where the product can be used		
Organization	Design	Standard	Description
EC	Suitable for applications acc.	IEC/UL 62368-1	Audio/video, information and communication technology equipment - Part 1: Safety requirements
EC	Suitable for applications acc.	IEC 60335-1	Safety of electrical appliances for household and similar purposes. Meets the requirements for appliances in unattended use. This includes the enhanced requirements of glow wire tests acc. to IEC 60695-2-11 or -12 & -13.
-	oline with following Quide Lines		
The product com	olies with following Guide Lines Details	Initiator	Description
Compliances The product comp Identification	0	Initiator SCHURTER AG	The CE marking declares that the product complies with the applicable
The product completent comple	Details		The CE marking declares that the product complies with the applicable requirements laid down in the harmonisation of Community legislation on its affixing in accordance with EU Regulation 765/2008.
The product completent comple	Details CE declaration of conformity	SCHURTER AG	The CE marking declares that the product complies with the applicable requirements laid down in the harmonisation of Community legislation on its affixing in accordance with EU Regulation 765/2008. The UKCA marking declares that the product complies with the applicable requirements laid down in the British Amendment of Regulation (EC)
The product completent comple	Details CE declaration of conformity UKCA declaration of conformity	SCHURTER AG	The CE marking declares that the product complies with the applicable requirements laid down in the harmonisation of Community legislation on its affixing in accordance with EU Regulation 765/2008. The UKCA marking declares that the product complies with the applicable requirements laid down in the British Amendment of Regulation (EC) 765/2008.
	Details CE declaration of conformity UKCA declaration of conformity RoHS	SCHURTER AG SCHURTER AG SCHURTER AG	The CE marking declares that the product complies with the applicable requirements laid down in the harmonisation of Community legislation on its affixing in accordance with EU Regulation 765/2008. The UKCA marking declares that the product complies with the applicable requirements laid down in the British Amendment of Regulation (EC) 765/2008. Directive RoHS 2011/65/EU, Amendment (EU) 2015/863 The law SJ / T 11363-2006 (China RoHS) has been in force since 1 Marcl
The product comp Identification	Details CE declaration of conformity UKCA declaration of conformity RoHS China RoHS	SCHURTER AG SCHURTER AG SCHURTER AG SCHURTER AG	The CE marking declares that the product complies with the applicable requirements laid down in the harmonisation of Community legislation on its affixing in accordance with EU Regulation 765/2008. The UKCA marking declares that the product complies with the applicable requirements laid down in the British Amendment of Regulation (EC) 765/2008. Directive RoHS 2011/65/EU, Amendment (EU) 2015/863 The law SJ / T 11363-2006 (China RoHS) has been in force since 1 March 2007. It is similar to the EU directive RoHS. On 1 June 2007, Regulation (EC) No 1907/2006 on the Registration, Evaluation, Authorization and Restriction of Chemicals 1 (abbreviated as

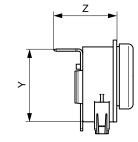
Dimensions [mm]

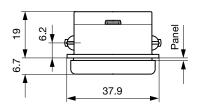
Split panel mounting / Snap-in on PCB



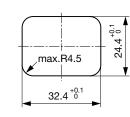


В





А



Ζ

25.9

22.9

Y

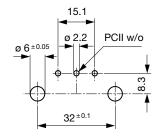
30.0

30.0

В

15.0

15.0

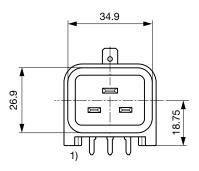


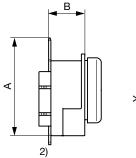
Quick connect 6.3x0.8 mm	40.3
Solder	37.3

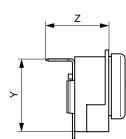
2) with protection cover

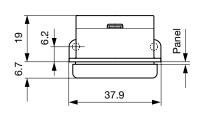
Dimension

Split panel mounting / Screw-on mounting on PCB





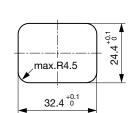


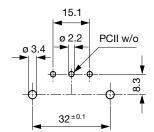


Dimension	А	В	Y	Z
Quick connect 6.3x0.8 mm	40.3	15.0	30.0	25.9
Solder	37.3	15.0	30.0	22.9

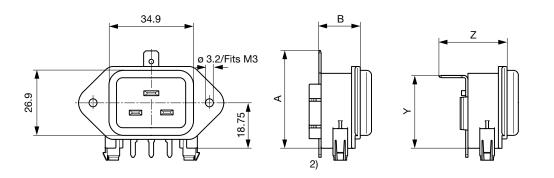
1) Mounting screw torque max. 0.3 Nm

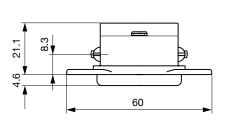
2) with protection cover

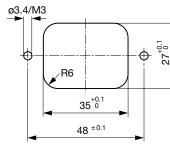


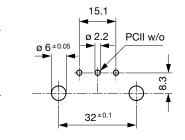


Screw-on rear side / Snap-in on PCB





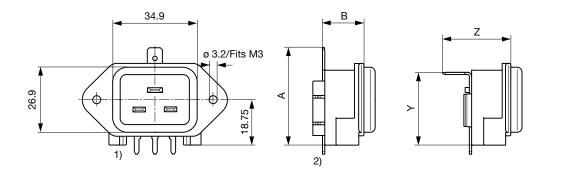


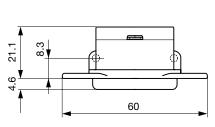


Dimension	А	В	Y	Z
Quick connect 6.3x0.8 mm	40.3	17.1	30.0	28.0
Solder	37.3	17.1	30.0	25.0

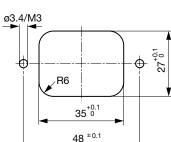
2) with protection cover

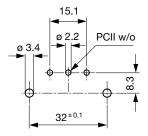
Screw-on rear side / Screw-on mounting on PCB





				-
Dimension	А	В	Y	Z
Quick connect 6.3x0.8 mm	40.3	17.1	30.0	28.0
Solder	37.3	17.1	30.0	25.0





1) Mounting screw torque max. 0.3 Nm

2) with protection cover

GSP4

Variants

Protection Class	Panel mounting	Panel Thick- ness s [mm]	PCB mounting	Additional ground terminal		Cover	Order Number
				Terminal	Terminal direction		
I	Sandwich	1.0	Screw	Quick connect terminal 6.3 x 0.8 mm	90° to connector axis	mounted	3-104-933
I	Sandwich	1.5	Screw	Quick connect terminal 6.3 x 0.8 mm	in line with PIN-axis	none	GSP4.0107.13
I	Sandwich	1.0	Screw	solder terminal	90° to connector axis	none	GSP4.010C.11
I	Sandwich	1.5	Screw	solder terminal	90° to connector axis	none	GSP4.010C.13
I	Sandwich	1.5	Screw	Quick connect terminal 6.3 x 0.8 mm	in line with PIN-axis	mounted	GSP4.0117.13
I	Sandwich	1.5	Snap-in	Quick connect terminal 6.3 x 0.8 mm	in line with PIN-axis	none	GSP4.0207.13
I	Screw	-	Screw	solder terminal	in line with PIN-axis	none	3-124-857
I	Screw	-	Snap-in	Quick connect terminal 6.3 x 0.8 mm	in line with PIN-axis	none	GSP4.0207.10
I	Screw	-	Snap-in	Quick connect terminal 6.3 x 0.8 mm	in line with PIN-axis	mounted	GSP4.0217.10

Availability for all products can be searched real-time: https://www.schurter.com/en/info-center/support-tools/stock-check-distributors

With screw mounting on PCB, 2 screws are included

Mating Outlets/Connectors

Category / Description



Connector Overview complete

4795, Mounting: Power Cord, Cable Connector: IEC C19	4795
4790, Mounting: Power Cord, Screw Connector: IEC C19	4790

Power Supply Cord Overview complete

2 m	Cord Sets 16 A, Europlug, 2.5 m, Connector IEC C19, H05VV-F3G1.5, black
	Cord Sets 16 A, Interconnection, 1.0 m, Connector IEC C19, H05VV-F3G1.5, black
	Cord Sets 16 A, Interconnection, 2.0 m, Connector IEC C19, H05VV-F3G1.5, black

Mating Outlets/Connectors shuttered



Connector Overview complete

4799, Mounting: Power Cord, Cable Connector: IEC C19

4799

6004.0395

6020.0392 6020.0394 Power Cord Overview complete

VAC19KS, Overview, V-Lock cord retaining, diverse Connector IEC C19, diverse, black

VAC19KS