Connectors (Inlets/Outlets) https://www.schurter.com /PG07

IEC Socket-Outlet 400 VDC, Snap-in Mounting, Front Side, Quick-connect or PCB Terminals



GS21 socket-outlet with snap-in mounting for 400 VDC systems up to 2.6 kW $\,$

Standard Sheet 1	

Description

- Panel mount :
- Snap-in version front side
- Socket-Outlet, Protection class I
- Quick Connect / PCB Terminals

Unique Selling Proposition

- Standard form acc. to IEC TS 62735-1
- Hot plug rated for disconnecting under load up to 2.6 kW
- Ideal for compact PDU applications with an operating temperature up to 105 $^{\circ}\mathrm{C}$
- Compatible with cord retention system

Technical Data

See below: Approvals and Compliances

Other versions on request

- Other panel thickness
- Other terminals
- Color coding in grey or white

Weblinks

pdf data sheet, html datasheet, General Product Information, Approvals, Distributor-Stock-Check, Accessories, Detailed request for product, Landing Page, Video

Ratings IEC	6.5 - 8.8A / 400 - 294 VDC	Appliance inlet/-outlet	Standard Sheet 1 acc. to IEC TS 62735-1
	max. 2.6 kW power		
Dielectric Strength	> 3 kVDC between + and -		Protection Class I, ± 200 VDC
	> 3 kVDC between +/- and PE		
	(1 min)		
Allowable Operation Tempe-	-5°C to 105°C		
rature			
IP-Protection	front side IP20 acc. to IEC 60529		
Terminal	Quick Connect / PCB Terminals		
Panel Thickness S	Snap-in: 1.5/2.0 mm		
Material: Housing	Thermoplastic, black, UL 94V-0		

Approvals and Compliances

Detailed information on product approvals, code requirements, usage instructions and detailed test conditions can be looked up in Details about Approvals

SCHURTER products are designed for use in industrial environments. They have approvals from independent testing bodies according to national and international standards. Products with specific characteristics and requirements such as required in the automotive sector according to IATF 16949, medical technology according to ISO 13485 or in the aerospace industry can be offered exclusively with customer-specific, individual agreements by SCHURTER.

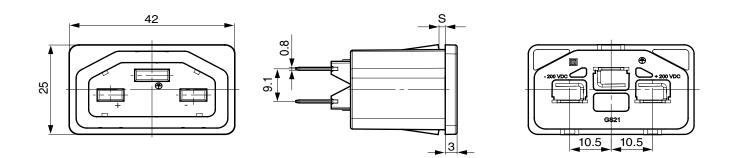
Approvals

The approval mark is used by the testing authorities to certify compliance with the safety requirements placed on electronic products. Approval Reference Type: GS21

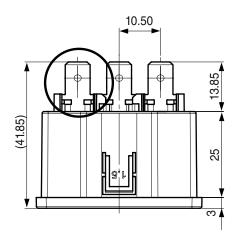
Approval Logo	Certificates	Certification Body	Description
	VDE Approvals	VDE	VDE Certificate Number: 40051170
(l)	UL Approvals	UL	UL File Number: E502317

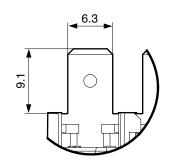
Product standa	Irds			
Product standards	s that are referenced			
Organization	Design	Standard	Description	
IEC	Designed according to	IEC TS 62735-1	Appliance couplers for household and similar general purposes	
IEC	Designed according to	IEC TS 62735-1	Appliance couplers for household and similar general purposes	
(h)	Designed according to	UL Subject 2695	Outline for DC rated Attachment Plugs and Outlet Devices for ICT Equip- ment installed in restricted access locations	
Application sta				
Application standa	ards where the product can be used			
Organization	Design	Standard	Description	
IEC.	Suitable for applications acc.	IEC/UL 62368-1	Audio/video, information and communication technology equipment - Part 1: Safety requirements	
Compliances				
The product comp	blies with following Guide Lines			
Identification	Details	Initiator	Description	
RoHS	RoHS	SCHURTER AG	Directive RoHS 2011/65/EU, Amendment (EU) 2015/863	
0	China RoHS	SCHURTER AG	The law SJ / T 11363-2006 (China RoHS) has been in force since 1 March 2007. It is similar to the EU directive RoHS.	
Halogen Free 🖅	Halogen Free	SCHURTER AG	SCHURTER strives to offer our customers halogen free products.	
REACH	REACH	SCHURTER AG	On 1 June 2007, Regulation (EC) No 1907/2006 on the Registration, Evaluation, Authorization and Restriction of Chemicals 1 (abbreviated as "REACH") entered into force.	

Dimensions [mm]

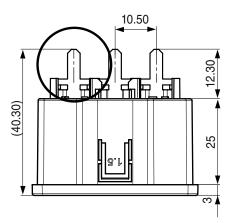


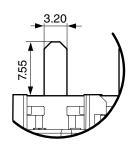
Quick-connect terminals



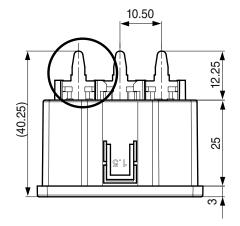


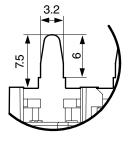
PCB





PCB Terminal with shoulder





Panel cut-out 39.6^{+0.20} 9 83 mat

Variants

Panel mounting	Panel Thickness s [mm]	Terminal	IP Protection Class Front Side	Order Number
Snap-in	1.5	PCB terminals	IP20	3-104-045
Snap-in	2.0	PCB terminals	IP20	3-104-046
Snap-in	1.5	PCB terminals with shoulder	IP20	3-104-047
Snap-in	2.0	PCB terminals with shoulder	IP20	3-104-048
Snap-in	1.5	Quick connect terminals 6.3 x 0.8 mm	IP20	3-101-785
Snap-in	2.0	Quick connect terminals 6.3 x 0.8 mm	IP20	3-104-044

Availability for all products can be searched real-time: https://www.schurter.com/en/info-center/support-tools/stock-check-distributors

Packaging unit

Mating Inlets/Plugs

Category / Description

50 Pcs



Plug Overview complete

IEC Plug 400 VDC, Rewireable, Straight, max. Cable Diameter 9.2 mm

GP21

The specifications, descriptions and illustrations indicated in this document are based on current information. All content is subject to modifications and amendments. Information furnished is believed to be accurate and reliable. However, users should independently evaluate the suitability and test each product selected for their own applications.