Shock-Safe Fuseholder, 3 x 10 mm, Fingergrip, Screw



# $1.6\,W/6.3\,A\cdot250\,VAC/VDC\cdot8\,A$ (UL/CSA)

## Description

- Screw type fuse carrier

## **Unique Selling Proposition**

- Very compact size
- Robust construction for harsh environment
- High ingress protection rating
- Qualified for high altitude operation

## **Technical Data**

Shock-Safe Category	PC1
Fuse-Link	3 x 10mm (DRM-A)
Mounting	Panel mount, Rear Side
Attachment	Fixing Nut
Terminal	Solder
Rated Voltage	250 VAC/VDC (up to 2'000m a.s.l.), 125VAC/VDC (up to 15'240m a.s.l.)
Rated current	8 A (UL/CSA)
Rated Power Acceptance IEC	1.6W / 6.3A @ Ta 23°C
	Admissible current consumption at
	higher ambient temperature see dera-
	ting curve
Degree of Protection	IP67 (requires tightening torque of $\geq$ 80 Ncm for the fixing nut and $\geq$ 40 Ncm for the fuse carrier)
Protection Class	Suitable for appliances with protection class I acc. to IEC 61140
Admissible Ambient Temp.	-55 °C to 85 °C
Climatic Category	55/085/21 acc. to IEC 60068-1
Material: Socket	Thermoplastic, black, UL 94V-0
Material: Terminals	Tin-Plated Copper
Unit Weight	6.5 g
Storage Conditions	0 °C to 60 °C, max. 70% r.h.
Product Marking	Image: Type, Certification marks

See below:	
Approvals and	Compliances

#### Applications

- Applications where high reliability and availability is required
- Avionics
- Offshore
- Ground Equipment
- Industrial appliances

## Weblinks

pdf data sheet, html datasheet, General Product Information, Distributor-Stock-Check, Detailed request for product, Microsite

Soldering Methods	Iron
	Soldering Profile
Solderability	350 °C / 3 sec acc. to IEC 60068-2-20
Resistance to Soldering Heat	350 °C / 5 sec based on IEC 60068-
	2-20
Contact Resistance	$\leq$ 10 m $\Omega$ at 100 mA acc. to IEC
	60127-6
Dielectric Strength	> 1.5 kV between live parts
	(50Hz: 1 min)
Impulse Withstand Voltage	> 2.5 kV between live parts
Insulation Resistance	$\geq$ 20 M $\Omega$ between live parts
	(500 VDC: 1 min)
Overvoltage Category	Il acc. to IEC 60664-1
Pollution Degree	2 acc. to IEC 60664-1
Resistance to Vibration	acc. to IEC 60068-2-6, test Fc, (Shock
	10 g, 1.5 mm, 10-2000 Hz, 10 cyc.),
	(NF C 20-706)
Mechanical Shock	acc. to IEC 60068-2-27, (Shock 100 g,
	half-sine, 2 ms, each direction 3 times)
Mechanical Shock (Bump)	acc. to IEC 60068-2-29, (Shock 40 g,
	half-sine, 2 ms, 1000 repetition)
Salt Mist	acc. to IEC 60068-2-11, (96 h)
Damp Heat	acc. to IEC 60068-2-78, (40 °C, 93%
	r.h., 21 days)
Admissible Torque on Fixing	max 600 Ncm
Nut	
Panel Thickness	1.0 - 2.0mm

## **Approvals and Compliances**

Detailed information on product approvals, code requirements, usage instructions and detailed test conditions can be looked up in Details about Approvals

SCHURTER products are designed for use in industrial environments. They have approvals from independent testing bodies according to national and international standards. Products with specific characteristics and requirements such as required in the automotive sector according to IATF 16949, medical technology according to ISO 13485 or in the aerospace industry can be offered exclusively with customer-specific, individual agreements by SCHURTER.

# FRM-A

# Approvals

The approval mark is used by the testing authorities to certify compliance with the safety requirements placed on electronic products. Approval Reference Type: FRM-A

CSA C22.2 no. 4248.1

Approval Logo	Certificates	Certification Body	Description	
c <b>FL</b> <sup>®</sup> us	UL Approvals	UL	UR File Number: E39328	
Product standa				
Product standards	s that are referenced			
Organization	Design	Standard	Description	
(l)	Designed according to	UL 4248-1	Industrial Control Equipment	

Industrial Control Equipment

## **Application standards**

GE CSA

Application standards where the product can be used

Designed according to

/ opplication standardo	millione the product ball be deed		
Organization	Design	Standard	Description
IEC	Suitable for applications acc.	IEC/UL 62368-1	Audio/video, information and communication technology equipment - Part 1: Safety requirements
IEC.	Suitable for applications acc.	IEC 60335-1	Safety of electrical appliances for household and similar purposes. Meets the requirements for appliances in unattended use. This includes the enhanced requirements of glow wire tests acc. to IEC 60695-2-11 or -12 & -13.

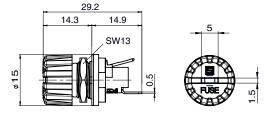
## Compliances

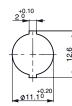
The product complies with following Guide Lines

Identification	Details	Initiator	Description
CE	CE declaration of conformity	SCHURTER AG	The CE marking declares that the product complies with the applicable requirements laid down in the harmonisation of Community legislation on its affixing in accordance with EU Regulation 765/2008.
UK CA	UKCA declaration of conformity	SCHURTER AG	The UKCA marking declares that the product complies with the applicable requirements laid down in the British Amendment of Regulation (EC) 765/2008.
RoHS	RoHS	SCHURTER AG	Directive RoHS 2011/65/EU, Amendment (EU) 2015/863
<b>@</b>	China RoHS	SCHURTER AG	The law SJ / T 11363-2006 (China RoHS) has been in force since 1 March 2007. It is similar to the EU directive RoHS.
Halogen Free	Halogen Free	SCHURTER AG	SCHURTER strives to offer our customers halogen free products.
REACH	REACH	SCHURTER AG	On 1 June 2007, Regulation (EC) No 1907/2006 on the Registration, Evaluation, Authorization and Restriction of Chemicals 1 (abbreviated as "REACH") entered into force.
00	White Paper Glow wire test	SCHURTER AG	Meets the requirements of IEC 60335-1 for appliances in unattended use. This includes the enhanced requirements of glow wire tests acc. to IEC 60695-2-11 or -12 &-13.

Dimension [mm]

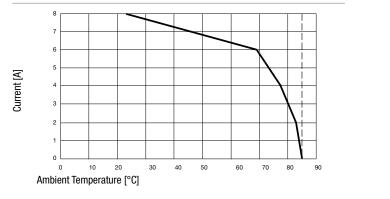
\_\_\_\_\_ 29.2 mm





Mounting holes

## **Derating Curves**



## Variants

Holder Cap	Fuse-Link	Terminal	Degree of Protection	Order Number
Fingergrip	3 x 10mm	Solder	IP67	3-133-483

**Packaging Unit** 

Bulk 140 x 91 x 71 mm (50 pcs.)