IEC Appliance Inlet C14 with Filter, Fuseholder 1- or 2-pole (5x20 mm or 6.3x32 mm), Line Switch 1- or 2-pole, Voltage Selector (Series-Parallel)





# Description

- Panel mount :
- Screw-on mounting front side
- 5 Functions :

Appliance Inlet, Line Switch, Fuseholder with interchangeable fuse drawer for Fuse-links 5x20 mm or 6.3x32 mm , Voltage Selector (series-parallel), Line filter in standard and medical version

- Quick connect terminals 4.8 x 0.8 mm

### See below: **Approvals and Compliances**

#### **Characteristics**

- All single elements are already partially wired
  For added safety "Extra-Safe" fuse drawers are available
- For applications according IEC/UL 62368-1 we recommend variants with bleed resistor
- Suitable for use in medical equipment according to IEC/UL 60601-1 (1 MOOP, 1 MOPP)

#### References

Alternative: version without line filter KG Alternative: Standard version

#### Weblinks

pdf data sheet, html datasheet, General Product Information, Approvals, Distributor-Stock-Check, Accessories, Detailed request for product

Newly available variants corresponding to V-Lock mating cordset. The connector is equipped with a notch intended for use with the latching cordset. The cord latching system prevents against accidental removal of the cordset.

| Technical Data                       |   |                                      |  |
|--------------------------------------|---|--------------------------------------|--|
| Ratings IEC                          | 1 - 10A @ Ta 40 °C / 250 VAC; 50 Hz   | Appliance inlet/-outlet              | C14 acc. to IEC 60320-1,   |
| Ratings UL/CSA                       | 1 - 10 A @ Ta 40 °C / 250 VAC; 60 Hz  |                                      | UL 498, CSA C22.2 no. 42 (for cold   |
| Leakage Current                      | standard < 0.5 mA (250 V / 60 Hz)<br>medical < 5 μA (250 V / 60 Hz)         |                                      | conditions) pin-temperature 70 °C, 10A,<br>Protection Class I                                    |
| Dielectric Strength                  | > 1.7 kVDC between L-N<br>> 2.7 kVDC between L/N-PE<br>Test voltage (2 sec) | Fuseholder                           | 1-/2-pole, Shocksafe category PC2<br>acc. to IEC 60127-6,<br>for fuse-links 5 x 20 / 6.3 x 32 mm |
| Allowable Operation Tempe-<br>rature | -25 °C to 85 °C   | Rated Power Acceptance @<br>Ta 23 °C | 5 x 20: 2.5W (1 pole)/ 2W (2-pole) per<br>pole   |
| Climatic Category                    | atic Category 25/085/21 acc. to IEC 60068-1                                 |                                      | 6.3 x 32: 3.15W (1 pole)/ 2.5W (2-pole)  |
| IP-Protection                        | front side IP40 acc. to IEC 60529   |                                      | per pole   |
| Protection Class                     | Suitable for appliances with protection class I acc. to IEC 61140           | Power Acceptance @ Ta ><br>23°C      | Admissible power acceptance at higher ambient temperature see derating cur-                      |
| Terminal                             | Quick connect terminals 4.8 x 0.8 mm  |                                      |  |
| Panel Thickness S                    | Screw: max 8 mm<br>Mounting screw torque max 0.5 Nm                         | Line Switch                          | 2-pole, non-illuminated, acc. to IEC<br>61058-1<br>Technical Details                             |
| Material                             | Thermoplastic, black, UL 94V-0  | Voltage Selector                     | series-parallel, 4, 3 or 2 switch positions<br>or usable as 2-pole change-over switch            |
|                                      |   | Line Filter                          | Standard and Medical Version, IEC<br>60939, UL 1283, CSA C22.2 no. 8<br>Technical Details        |

#### **Approvals and Compliances**

Detailed information on product approvals, code requirements, usage instructions and detailed test conditions can be looked up in Details about Approvals

MTBF

SCHURTER products are designed for use in industrial environments. They have approvals from independent testing bodies according to national and international standards. Products with specific characteristics and requirements such as required in the automotive sector according to IATF 16949, medical technology according to ISO 13485 or in the aerospace industry can be offered exclusively with customer-specific, individual agreements by SCHURTER.

> 1'100'000h acc. to MIL-HB-217 F

# Approvals

The approval mark is used by the testing authorities to certify compliance with the safety requirements placed on electronic products. Approval Reference Type: CG

| Approval Logo               | Certificates  | Certification Body | Description                               |
|-----------------------------|---------------|--------------------|---|
| 10                          | VDE Approvals | VDE                | Certificate Number: 40004665 (FKSA, FKSB) |
| c <b>FL</b> <sup>®</sup> us | UL Approvals  | UL                 | UR File Number: E72928 (FKSA, FKSB)       |

### **Product standards**

Product standards that are referenced

| Organization | Design                | Standard         | Description   |
|--------------|-----------------------|------------------|---|
| IEC          | Designed according to | IEC 60320-1      | Appliance couplers for household and similar general purposes         |
| IEC          | Designed according to | IEC 60939        | Passive filters for suppressing electromagnetic interference          |
| <u>IEC</u>   | Designed according to | IEC 60127-6      | Miniature fuses. Part 6. Fuse-holders for miniature fuse-links        |
| IEC.         | Designed according to | IEC 61058-1      | Switches for appliances. Part 1. General requirements                 |
| (UL)         | Designed according to | UL 498           | Standard for Attachment Plugs and Receptacles                         |
| (H)          | Designed according to | UL 1283          | Passive filters for suppressing electromagnetic interference          |
| CSA<br>Group | Designed according to | CSA C22.2 no. 42 | General Use Receptacles, Attachment Plugs, and Similar Wiring Devices |
| CSA<br>Group | Designed according to | CSA C22.2 no. 8  | Electromagnetic interference (EMI) filters                            |

### **Application standards**

Application standards where the product can be used

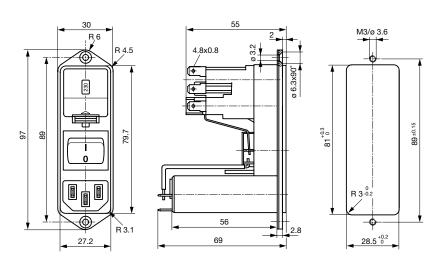
| Organization | Design                         | Standard       | Description   |
|--------------|--------------------------------|----------------|---|
| IEC          | Suitable for applications acc. | IEC/UL 62368-1 | Audio/video, information and communication technology equipment - Part<br>1: Safety requirements  |
| <u>IEC</u>   | Suitable for applications acc. | IEC 60601-1    | Medical electrical equipment - Part 1: General requirements for basic<br>safety and essential performance   |
| IEC          | Suitable for applications acc. | IEC 60335-1    | Safety of electrical appliances for household and similar purposes. Meets the requirements for appliances in unattended use. This includes the enhanced requirements of glow wire tests acc. to IEC 60695-2-11 or -12 |

& -13.

#### Compliances

The product complies with following Guide Lines

| The product complies w | ith following Guide Lines      |             |   |
|------------------------|--------------------------------|-------------|---|
| Identification         | Details                        | Initiator   | Description   |
| CE                     | CE declaration of conformity   | SCHURTER AG | The CE marking declares that the product complies with the applicable<br>requirements laid down in the harmonisation of Community legislation on<br>its affixing in accordance with EU Regulation 765/2008.                           |
| UK<br>CA               | UKCA declaration of conformity | SCHURTER AG | The UKCA marking declares that the product complies with the applicable<br>requirements laid down in the British Amendment of Regulation (EC)<br>765/2008.  |
| ROHS                   | RoHS                           | SCHURTER AG | Directive RoHS 2011/65/EU, Amendment (EU) 2015/863  |
| ®                      | China RoHS                     | SCHURTER AG | The law SJ / T 11363-2006 (China RoHS) has been in force since 1 March 2007. It is similar to the EU directive RoHS.  |
| REACH                  | REACH                          | SCHURTER AG | On 1 June 2007, Regulation (EC) No 1907/2006 on the Registration,<br>Evaluation, Authorization and Restriction of Chemicals 1 (abbreviated as<br>"REACH") entered into force.   |
| V-Lock                 |                                | SCHURTER AG | V-Lock system are based on a matching plug-dose combination. The<br>connector is equipped with a notch intended for use with the latching<br>cordset. The cord latching system prevents against accidental removal of<br>the cordset. |
| 00                     | White Paper Glow wire test     | SCHURTER AG | Meets the requirements of IEC 60335-1 for appliances in unattended use.<br>This includes the enhanced requirements of glow wire tests acc. to IEC<br>60695-2-11 or -12 &-13.  |
| T                      | Medical Equipment              | SCHURTER AG | Suitable for use in medical equipment according to IEC/UL 60601-1 (1 MOOP, 1 MOPP)  |

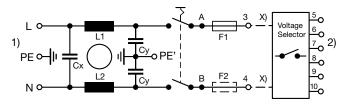


# **Technical Data of Filter-Components**

| Rated Current<br>[A] | Filter-Type          | Inductances<br>L [mH] | Capacitance<br>CX [nF] | Capacitance<br>CY [nF] | <b>R [Μ</b> Ω] |
|----------------------|----------------------|-----------------------|------------------------|------------------------|----------------|
| 1                    | Standard version     | 2 x 10                | 68                     | 2.2                    | -              |
| 2                    | Standard version     | 2 x 4                 | 68                     | 2.2                    | -              |
| 4                    | Standard version     | 2 x 1.5               | 68                     | 2.2                    | -              |
| 6                    | Standard version     | 2 x 0.8               | 68                     | 2.2                    | -              |
| 10                   | Standard version     | 2 x 0.3               | 68                     | 2.2                    | -              |
| 1                    | Medical Version (M5) | 2 x 10                | 68                     | -                      | 1              |
| 2                    | Medical Version (M5) | 2 x 4                 | 68                     | -                      | 1              |
| 4                    | Medical Version (M5) | 2 x 1.5               | 68                     | -                      | 1              |
| 6                    | Medical Version (M5) | 2 x 0.8               | 68                     | -                      | 1              |
| 10                   | Medical Version (M5) | 2 x 0.3               | 68                     | -                      | 1              |

# Diagrams

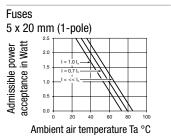
Standard version with fuseholder 1- or 2-pole

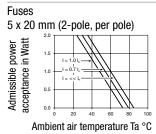


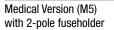
x) external connection to be made by the customer

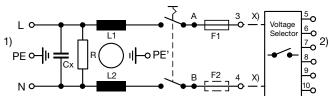
1) Line 2) Load

# **Derating Curves**



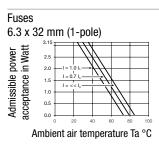







x) external connection to be made by the customer

1) Line 2) Load





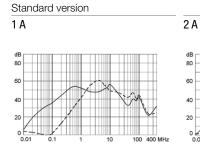
Ambient air temperature Ta °C

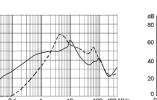
# **Attenuation Loss**

- - - - 50 $\Omega$  differential mode \_\_\_\_\_ 50 $\Omega$  common mode

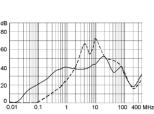
6 A

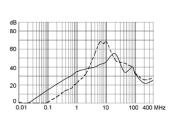
6 A



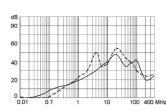


4 A

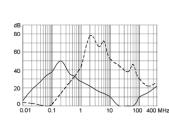


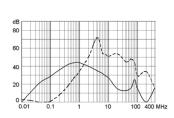


10 A

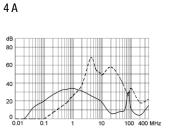


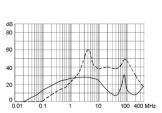
Medical version (M5)



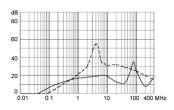


2 A





10 A



### Variants

| Туре | Rated Current | Filter-Type          | Fuseholder | Line Switch | Line Switch | Order Number  |
|------|---------------|----------------------|------------|-------------|-------------|---------------|
|      | [A]           |                      |            |             |             |               |
| CG   | 1             | Standard version     | 1-pole     | 2-pole      | -           | CG16.5101.151 |
| CG   | 2             | Standard version     | 1-pole     | 2-pole      | -           | CG26.5101.151 |
| CG   | 4             | Standard version     | 1-pole     | 2-pole      | -           | CG36.5101.151 |
| CG   | 6             | Standard version     | 1-pole     | 2-pole      | -           | CG46.5101.151 |
| CG   | 10            | Standard version     | 1-pole     | 2-pole      | -           | CG66.5101.151 |
| CG   | 1             | Standard version     | 2-pole     | 2-pole      | -           | CG10.6101.151 |
| CG   | 2             | Standard version     | 2-pole     | 2-pole      | -           | CG20.6101.151 |
| CG   | 4             | Standard version     | 2-pole     | 2-pole      | -           | CG30.6101.151 |
| CG   | 6             | Standard version     | 2-pole     | 2-pole      | -           | CG40.6101.151 |
| CG   | 10            | Standard version     | 2-pole     | 2-pole      | -           | CG60.6101.151 |
| CG   | 1             | Medical Version (M5) | 2-pole     | 2-pole      | -           | CGG0.6101.151 |
| CG   | 2             | Medical Version (M5) | 2-pole     | 2-pole      | -           | CGA0.6101.151 |
| CG   | 4             | Medical Version (M5) | 2-pole     | 2-pole      | -           | CGC0.6101.151 |
| CG   | 6             | Medical Version (M5) | 2-pole     | 2-pole      | -           | CGE0.6101.151 |
| CG   | 10            | Medical Version (M5) | 2-pole     | 2-pole      | -           | CGL0.6101.151 |

Availability for all products can be searched real-time: https://www.schurter.com/en/info-center/support-tools/stock-check-distributors

| Туре | Rated Current<br>[A] | Filter-Type | Fuseholder | Line Switch | Line Switch | Order Number |
|------|----------------------|-------------|------------|-------------|-------------|--------------|

The fuse drawer is not included and must be ordered separately (see required accessory).

Suffix ".21" corresponds to the version with V-Lock mating cordset. The connector is equipped with a notch intended for use with the latching cordset. The cord latching system prevents against accidental removal of the cordset.

Packaging unit

10 Pcs

### **Required Accessory**

Description



| Fusedrawer_1                                      |  |
|---|--|
| Fusedrawer for Fuse Links 5x20 mm resp. 6.3x32 mm |  |

|   | 5 x 20, 2-pole   | 4305.0001 |
|---|------------------|-----------|
| F | 5 x 20, 1-pole   | 4305.0006 |
| - | 6.3 x 32, 2-pole | 4305.0011 |
|   | 6.3 x 32, 1-pole | 4305.0016 |
|   |                  |           |



| Jumper_Wire_1                  |
|--------------------------------|
| Connection with Stranded Cable |

| Type A, 70 mm  | 0881.0074 |
|----------------|-----------|
| Type A, 100 mm | 0881.0075 |
| Type B, 70 mm  | 0881.0076 |
| Type B, 100 mm | 0881.0077 |



| Voltage_Selectors  | s_Insert_1              |
|--------------------|-------------------------|
| Voltage Selector I | nsert to KE, CE, KG, CG |
|                    |                         |

| 3 or 4 switch positions                        | 4305.0048.00 |
|--|--------------|
| 1, 3 or 4 switch positions, 100, 120, 220, 240 | 4305.0048.01 |
| 3, 3 or 4 switch positions, 130, 110, 240, 220 | 4305.0048.02 |
| 2, 2 switch positions, 110, 220                | 4305.0048.03 |
|  |              |

### Accessories



RC320 Rear Cover for Power Entry Module



Cord\_retaining\_kits Cord retaining strain relief

Flat head, A

4700.0001

### Mating Outlets/Connectors

Category / Description

| 1  | - |   |  |
|----|---|---|--|
| 11 |   | 0 |  |
|    | - |   |  |

#### Appliance Outlet Overview complete

| 4787, Mounting: Screw-on mounting, Appliance Outlet: IEC Solder terminals, 10 A, Suitable for appliances with pro-<br>tection class I | 4787 |
|---|------|
| IEC Appliance Outlet F or H, Screw-on Mounting, Front Side, Solder, PCB or Quick-connect Terminal                                     | 5091 |

#### Connector Overview complete



| 4782 Mounting: Power Cord, 3 x 1 mm <sup>2</sup> / 3 x 18 AWG, Cable, Connector: IEC C13    | 4782    |
|---|---------|
| 4785 Mounting: Power Cord, 3 x 1 mm <sup>2</sup> / 3 x 18 AWG, Cable, Connector: IEC C13    | 4785    |
| 4300-06 Mounting: Power Cord, 3 x 1 mm <sup>2</sup> / 3 x 18 AWG, Cable, Connector: IEC C13 | 4300-06 |
| 4781 Mounting: Power Cord, Cable, Connector: IEC C15  | 4781    |
| 4784 Mounting: Power Cord, 3 x 1 mm <sup>2</sup> / 3 x 18 AWG, Cable, Connector: IEC C15    | 4784    |

# Mating Outlets/Connectors shuttered



# Connector Overview complete

| 4783 Mounting: Power Cord, 3 x 1 mm <sup>2</sup> / 3 x 18 AWG, Cable, Connector: IEC C13 | 4783 |
|--|------|
|--|------|



#### Power Cord Overview complete

VAC13KS, Overview, V-Lock cord retaining, diverse Connector IEC C13, diverse, black

VAC13KS